Version: A3 2021-02-02



Order Code: BS0060N-2C

Thyristor Surge Suppresser

Features

- Excellent capability of absorbing transient surge
- Quick response to surge voltage (nS Level)
- Eliminates overvoltage caused by fast rising transients
- Moisture sensitivity level: level 1
- Weight: 88mg
- Non degenerative

Exterior



SMB-T

Application Information

- Video
- RS485/232/422

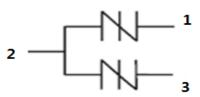
Package (Top View)



Agency Approvals

Icon	Description	
RoHS	Compliance with 2011/65/EU	
HF	Compliance with IEC61249-2-21:2003	

Schematic Symbol

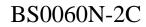


Part Number and Electrical Parameter

	Idrm@	VDRM	Vs ¹	@ Is	VT	ı It	Ін	Co ²
Part Number	μΑ	V	V	mA	V	A	mA	pF
	MAX	Pin1,3-2	Pin1,3-2		MAX		MIN	MAX
BS0060N-2C	5	6	25	800	4	2.2	15	120

Absolute maximum ratings measured at TA= 25°C RH = 45%-75% (unless otherwise noted).

- ① Vs is measured at 100KV/S
- ② Off-state Capacitance is measured at VDC=2V, VRMS=1V, f=1MHz



Bencent®

Order Code: BS0060N-2C

Version: A3 2021-02-02

Thyristor Surge Suppresser

Part Numbering System

Mark

BS	0060	N	2	C
(1)	(2)	(3)	(4)	(5)

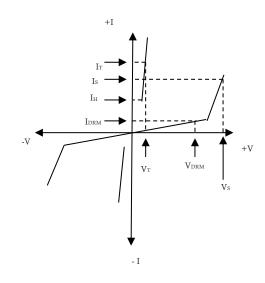
- (1) Bencent Semiconductor Surge Arrester
- (2) Off state voltage, e.g: $0060=6 \times 10^{0}=6$ V.
- (3) Package: SMB-T(4) 2 Lines Protection
- (5) Rating Surge Voltage: 6KV (10/700µS)



B006N2C: Part Number 1309: September, 2013

V-I Curve

Parameters	Definition
V _{DRM}	Peak Off-stateVoltage
Idrm	Off-state Current
Vs	Switching Voltage
Is	Switching Current
Ін	Holding Current
V_{T}	On-state Voltage
Iτ	On-state Current
Со	Off-state Capacitance



Surge Ratings

Current Waveform	2/10μs	8/20µs	10/160μs	5/320µs*	10/1000μs
Voltage Waveform	2/10µs	1.2/50µs	10/160µs	10/700μs*	10/1000μs
Ipp	500A	400A	200A	150A	100A

⁻Peak pulse current rating (IPP) is repetitive and guaranteed for the life of the product;

Thermal Considerations

Symbol	Parameter	Value	Unit
Тл	Operating Junction Temperature Range	-40 to +150	${\mathbb C}$
Ts	Storage Temperature Range	-60 to +150	$^{\circ}$

Product Characteristics

Lead Material	Copper Alloy
Body Material	UL recognized epoxy meeting flammability classification 94V-0
Terminal Finish	100% Matte-Tin Plated

⁻Bencent only makes the test for $5/320\mu s@150A^*$ ($10/700\mu s@6KV$), but for other IPP value derived from experience is just for reference only. Bencent will not take any obligation for these parameters, so before applying our parts, please make sure to verify the parameters listed in the above table.

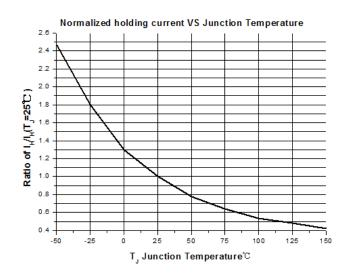


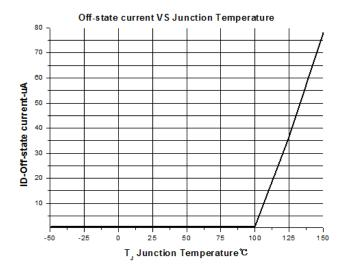
Thyristor Surge Suppresser

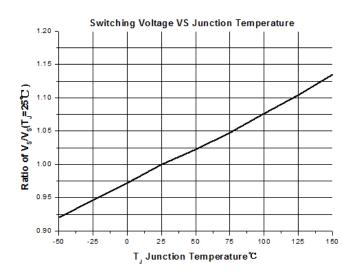
Order Code: BS0060N-2C

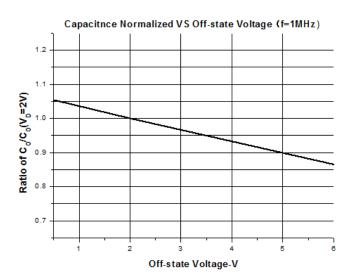
Version: A3 2021-02-02

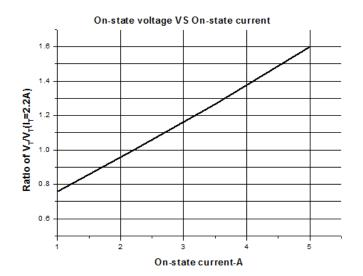
Typical Characteristics

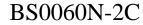












Version: A3 2021-02-02



Order Code: BS0060N-2C

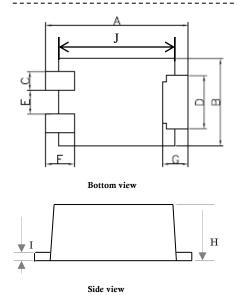
Thyristor Surge Suppresser

Environmental Characteristics

Testing Items	Technical Standards
High Temperature Reverse Bias Test	Temperature: 150±3°C, Bias=80%V _{DRM} Time: 168H
High Temperature Life Test	Temperature: 150°C Time: 168H
High-low Temperature Cycle Test	Temperature: From -40°C to125°C Dwell time: 30min, 10-100 cycles
High Temperature & High Humidity Test	Temperature: 85°C Humidity: 85% Test time: 168H
Pressure Cooker Test	Temperature: 121°C, 2atm. Humidity: 100% Test time: 24H to 168H
Resistance of Soldering Heat	Temperature: 260±5°C Time of dip soldering: 10s, 3times

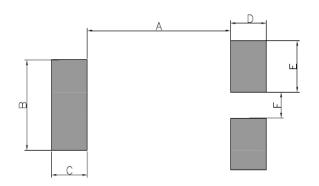
Note: The above testing items can be specified by customers by contacting Bencent service

Product Dimensions



REF	mm	inch
A	5.4±0.3	0.213±0.012
В	3.3±0.3	0.130±0.012
С	0.7±0.1	0.028±0.004
D	2.0±0.2	0.079±0.008
Е	0.9±0.2	0.035±0.008
F	0.85±0.3	0.033±0.012
G	0.9±0.3	0.035±0.012
Н	2±0.1	0.079±0.004
I	0.25±0.05	0.010±0.002
J	4.4±0.2	0.173±0.008

Recommended Soldering Pad



REF	mm	inch
A	3.4	0.134
В	2.5	0.098
С	1.6	0.059
D	1.8	0.059
Е	0.9	0.035
F	0.8	0.032



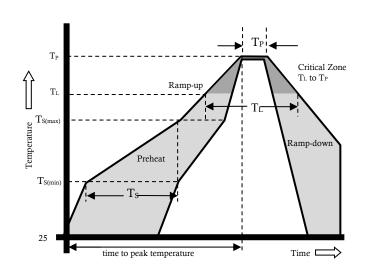
Version: A3 2021-02-02



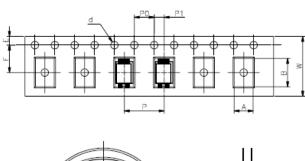
Thyristor Surge Suppresser

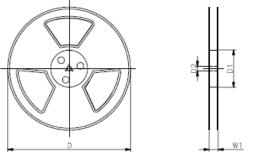
Reflow Profile

I	Reflow Condition	Pb-Free Assembly	
	Temperature Min.	+150°C	
Pre Heat	Temperature Max.	+200°C	
	Time (Min to Max)	60 – 180 secs.	
Average ramp up rate (Liquidus Temp (T _L) to peak)		3°C/sec. Max.	
Ts(max) to	Гь - Ramp-up Rate	3°C/sec. Max.	
Reflow	- Temperature (T _L) (Liquidus)	+217°C	
	- Temperature (T _L)	60 – 150 secs.	
Peak Temp	(T_P)	+(260+0/-5)°C	
Time within 5°C of actual Peak Temp (T _P)		8 – 15 secs.	
Ramp-down Rate		6°C/sec. Max.	
Time 25°C to peak Temp (T _P)		8 min. Max.	
Do not exc	eed	+260°C	



Package Reel Information





REF	mm	inch
A	3.65+/-0.3	0.144+/-0.012
В	5.69+/-0.3	0.244+/0012
đ	1.5+/-0.1	0.059+/-0.004
D	330.0	13.0
D1	100+/-3	3.937+/-0.118
D2	13+/-0.3	0.512+/-0.012
Е	1.5+/-0.2	0.059+/-0.008
F	5.65+/-0.2	0.222+/-0.008
P	8.0+/-0.2	0.315+/-0.008
P0	4.0+/-0.2	0.157+/-0.008
P1	2.0+/-0.2	0.079+/-0.008
W	12.0+/-0.2	0.472+/-0.008
W1	16.8+/-2.0	0.661+/-0.079

Outline	Reel (pcs)	Per Carton (pcs)	Reel Diameters (mm)	Carton Size(mm)		
				L	W	Н
Taping	3,000	48,000	330	360	360	385